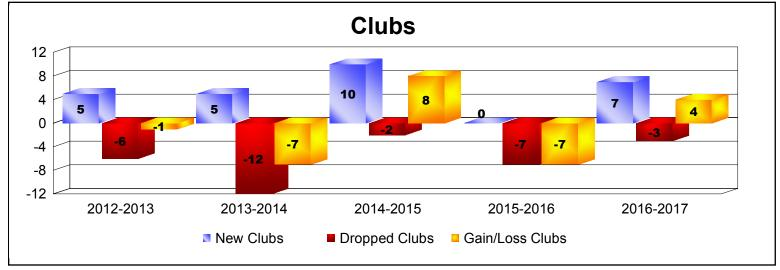
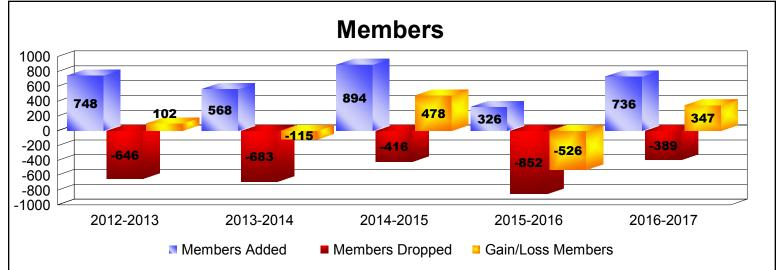
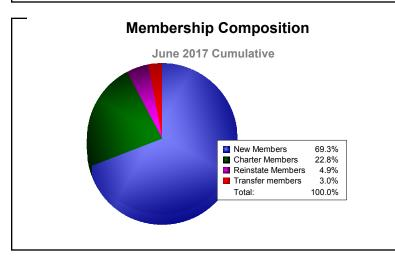
District 316 A

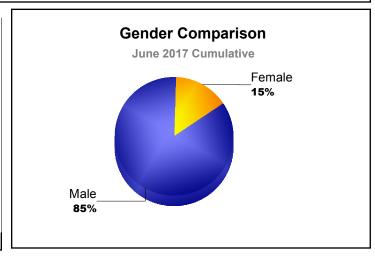
As of June 2017 Cumulative

Year	New Clubs	Dropped Clubs	Gain/ Loss Clubs	New Members	Charter Members	Reinstate Members	Transfer Members	Total Member Added	Total Members Dropped	Gain/ Loss Members
2012-2013	5	-6	-1	562	123	58	5	748	-646	102
2013-2014	5	-12	-7	363	147	52	6	568	-683	-115
2014-2015	10	-2	8	561	295	31	7	894	-416	478
2015-2016	0	-7	-7	291	2	28	5	326	-852	-526
2016-2017	7	-3	4	510	168	36	22	736	-389	347
Average	5	-6	-1	457	147	41	9	654	-597	57









MBR0065 Page 1 of 1 7/21/2017 12:51:22PM